

# ■Model: K49D6

Powered by KUBOTA



# **Generator Specification**

Service	PRP(1)	ESP(2)
Power (kVA)	45	49
Power (kW)	36	39.2
Rated speed ( r.p.m)	18	300
Standard voltage (V)	400/	′230V
Rated at power factor(cos phi	) 0	.8





AGG Power gensets are compliant with ISO 9001 and CE standard, which include the following directives:

- 2006/42/EC Machinery safety.
- 2006/95/EC Low voltage
- EN 60204-1: 2006+A1: 2009, EN ISO 12100: 2010, EN ISO 13849-1: 2008, EN 12601 : 2010

#### (1) PRP (Prime Power):

According to ISO8528-1, prime power is the maximum power available during a variable power sequence, which may be run for an unlimited number of hours per year, between stated maintenance intervals. The permissible average power output during at 24 hours period shall not exceed 80% of the prime power. 10% overload available for governing purposes only.

# (2) ESP (Standby Power):

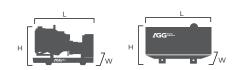
According to ISO 8528-1, It is defined as the maximum power available, under the agreed operating conditions, for which the generating set is capable of delivering for up to 500 hours of operation per year (of which no more than 300 hours for continuative use) with the maintenance intervals and procedures being carried out as prescribed by the manufacturers. No overload capability is available.

Powers	ES		PR		Standby
Voltage (V)	KVA	KW	KVA	KW	Amps
415/240V	49	39.2	45	36	68.1
400/230V	49	39.2	45	36	70.7
380/220V	49	39.2	45	36	74.4

Performance Data			
Model		K49D6	
Er	igine brand	KUBOTA	
En	igine model	V3300-T-E2BG2	
Spee	d control type	Mechanical	
	Phase	3	
Control system		Digital	
Starter motor voltage		12V	
Frequency		60HZ	
Engine speed (RPM)		1800	
	100% standby power	-	
Fuel	100% prime power	-	
Consumption (L/H)	75% prime power	-	
(∟/ ۱۱)	50% prime power	-	

#### Standard reference Conditions

relative humidity. Fuel consumption dat with diesel fuel with specific gravity of  $0.85\ \mathrm{and}$ conforming to BS 2869: 1998, Class A2



Dimension and Weight				
Dimension	Open	Silent		
Length (L)	-	2120mm		
Width (W)	-	960mm		
Height (H)	-	1169mm		
Net Weight	-	1000 KG		
Fuel Tank (L)	-	65 L		

Note: This parameters allows for some acceptable deviations.



# ■ Engine Specification: V3300-T-E2BG2

Basic technical data	
No. of cylinders	4
Cylinder arrangement	In-line
Cycle	4 stroke
Combustion type	Spherical Type (E-TVCS)
Compression ratio	21.8:1
Bore	98mm
Stroke	110mm
Displacement	3.318L
Firing Order	1-3-4-3
Dry Weight	250kg

Induction system		
Combustion Air Requirements		
( 25 and 750mmHg)	3.59m³/min	
Exhaust Gas Volume		
( 25 and 750mmHg)	9.0m³/min	

Cooling system	
Pressurized Radiator,	
Forced Circulation with water p	ump <sub>-</sub>
Ho(Heat Rejection to coolant)	33.594 kcal/h
Thermostat(Opening Temp. )	76.5
Thermostat cover	Up Outlet
Fan Spacer	12mm
F	

Lubrication system		
Class CF lubricating oil as per API		
classification is recommended		
Forced Lubricating by Trochoid Pump		
Lub.Oil Capacity	13.2 L	

	i i coodii izca i idalatoi,			
_	Forced Circulation with wate	er pump _		
_	Ho(Heat Rejection to coolant	33.594 kcal/h	Electri	cal
	Thermostat(Opening Temp. )	76.5	Starter	,
_	Thermostat cover	Up Outlet	Alterna	ator
_	Fan Spacer	12mm		
	Fan	Φ430mm 6 blades, Pusher		
	Fan Pulley	Ф 130		
_	Fan Drive Pulley	φ143		


Electrical system	
Starter	12V - 2.5kW
Alternator	12V - 45A

Fuel system	
Injection Pump	Bosch Type
Fuel Injection Pressure	13.73 Mpa
Fuel Pump	Mechanical
Fuel Injection Timing	17.0 deg
Fuel Oil	Diesel Fuel No.2-D(ASTMD975)

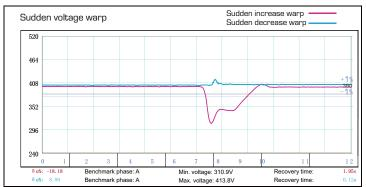


# **Alternator Specification**

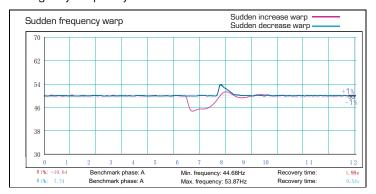
Alternator	
Number of phase	3
Power factor (Cos Phi)	0.8
Poles	4
Winding Connections (standard	) Star-serie
Terminals	12
Insulation type	H class
Winding Pitch	2/3
IP rating	IP23
Excitation system	Self-excited
Bearing	Single bearing
Coating V	acuum impregnation
Voltage regulator	A.V.R
Couping	Flexible disc



## Emergency voltage curve



# Emergency frequency curve



# **Options**

Engine	Alternator	Generator Sets	Fuel System
<ul> <li>Water Jacket Pre-heater</li> <li>Fuel heater</li> </ul>	<ul> <li>Winding Temp measuring Instrument</li> <li>Alternator Pre-heater</li> <li>PMG</li> <li>Anti-damp and anti-corrosion treatment</li> <li>Anti-condensation heater</li> <li>Winding and bearing RTD</li> </ul>	<ul> <li>Tools with the machine</li> <li>Extended range fuel tank</li> <li>Bunded fuel tank</li> </ul>	<ul> <li>Low fuel level alarm</li> <li>Automatic fuel feeding system</li> <li>Fuel T-valves</li> </ul>
Canopy	Lub oil system	Cooling System	Control Panel
<ul><li>Rental type Canopy</li><li>Trailer</li></ul>	<ul><li>Oil Pre-heater</li><li>Oil temp sensor</li></ul>	Front heat protection	<ul> <li>Remote control panel</li> <li>ATS</li> <li>Synchronizing controller</li> <li>Adjustable earth leakage relay</li> </ul>



# Control Panel

## Configuration

- Emergency stop button
- Protection MCB
- Battery charger
- Integrated aviation plug
- ATS connection
- Digital control module

## Features

- 3 phase generator set monitoring
- Support of engines equipped with electronic control unit.
- Comprehensive diagnostic message
- Automatic or manual start/stop of the gensets
- Push buttons for simple control, lamp test
- Graphic back-lit LCD display
- Parameters adjustable via keyboard or PC
- Mains measurements ( 50HZ/60HZ)
- Generator measurements ( 50HZ/60HZ)
- Comprehensive shutdown or warning on fault condition
- 3 phase Generator protections
  - Over-/under voltage
  - -Over-/under frequency
  - -Current/voltage asymmetry
  - -Over current/overload
- 3 phase AMF function
  - Over-/under frequency
  - Over-/under voltage
  - Voltage asymmetry
- Configurable analog inputs
- Battery voltage, engine speed (pick-up) measurement
- Configurable programmable binary inputs and outputs
- Warm-up and cooling functions
- Generator C.B. and Mains C.B. control with feedback and return timer
- RS232 interface
- Modem communication support
- Hours counter
- Sealed to Ip65
- Event log

## Benefits

- Less wiring and components
- Integrated solution
- Less engineering and programming
- User friendly set-up and button layout
- Module can be configured to suit individual applications
- PC software for simplified configuration
- Wide range of communication capabilities

## Operation conditions

- Operation temp: -20  $^{\circ}$ C to + 70  $^{\circ}$ C
- Storage temp: -30 °C to + 80 °C
- Operating humidity: 95% w/o condensation
- Vibration: 5-25Hz,  $\pm 1.6$  mm
  - 5-100Hz, a=4q
- Shocks: a= 500m/s<sup>2</sup>

## Options

- Ethernet interface (Remote monitoring and control)
- GSM modem/wireless internet (Remote monitoring and control)
- RS232-RS485 Dual port interface
- Synchronizing control panel
- Distribution board with sockets kit and power busbar
- Battery trickle charge ammeter
- Earth leakage protection
- Earth fault protection
- Low fuel level alarm
- Low fuel level shutdown
- High fuel level alarm
- Fuel transfer system control
- Low coolant level shutdown
- High lube oil temp shutdown
- Overload via alarm switch on breaker
- Engine coolant heater controls
- Control panel heater
- Speed adjust switch
- Oil temp displayed on LCD screen
- Additional 8 inputs and outputs



AGG UK | AGG China | AGG USA | AGG UAE info@aggpower.co.uk | www.aggpower.co.uk



in Follow us @linkedin.com/company/agg-power

Follow us @ AGGPOWER

All information in the document is substantially correct a the time of printing but may be subsequently altered by the company.

Distributed by

Publication No. GYHO518N, ISSUE 1 @ AGG UK